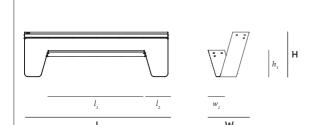
Hopper bench

© design by Dirk Wynants

240300Stabilizing support

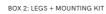


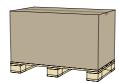
Hopper bench



Dimensions (mm)	L	W	Н	$l_{_{1}}$	l_2	$w_{_I}$	$h_{_{I}}$
Hopper bench 240	93,70	26,65	29,13	62,80	15,04	10,94	17,32
Hopper bench 300	117 32	26.65	29 13	86 42	15.04	10 94	17 32







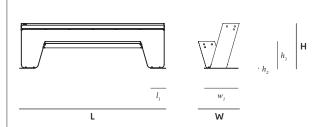
Box dimensions (inch)		L	W	н	Qty (#)	Volume (ft³)	Gross weight (ங)	Net weight (Ib)	Packaging weight (в)
Hopper bench 240	Box 1	94,49	12,99	10,63	1	7,42	143,76	134,88	8,88
	Box 2	44,29	25,00	24,61	1	15,89	145,06	106,70	38,36
					total:	23,31	288,83	241,58	47,25
Hopper bench 300	Box 1	118,11	12,99	10,63	1	9,53	182,26	173,37	8,88
	Box 2	44,29	25,00	24,61	1	15,89	145,06	106,70	38,36
					total:	25,43	327,32	280,08	47,25

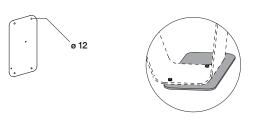
extremis[®]

The content of this document, in particular the mentioned models, is protected by copyrights and/or design rights. The present document and its content is communicated to you for information purposes only. Any partial or total reproduction or any other use without our prior written permission is strictly prohibited. This technical sheet remains subject to possible changes. All dimensions are in inch, unless mentioned otherwise. Extremis is not responsible for the errors in the documentation of products. All measurements are approximate and are provided for informational purposes only.

Tech sheet 20200220

Stabilizing support





Dimensions (inch)	L	W	Н	$l_{_{I}}$	$w_{_I}$	$h_{_1}$	h_2
240 with stabilizing support	95,51	26,65	29,45	10,04	22,13	17,64	0,31
300 with stabilizing support	119,13	26,65	29,45	10,04	22,13	17,64	0,31

BOX 3: STABILIZING SUPPORTS



Box dimensions (inch)		L	W	н	Qty (#)	Volume (ft³)	Gross weight (Ib)	Net weight (Ib)	Packaging weight (lb)
Stabilizing supports	Box 3	24,80	12,20	2,36	1	0,35	36,11	35,45	0,66



Tabletop & bench





Iroko hardwood*

Hellwood*

Frame & legs



Galvanized steel

*Subject to change, check price list or www.extremis.com

Materials	Key facts	Thickness	Layer thickness	Density	In/outdoor	Water	UV colour fastness	Flame retarding
		inch	micron					
Iroko tabletop & bench	 Durability CLASS 1 Feels comfortable in all weather conditions Advisable to oil the wood 	1,18	n.a.	37 à 43 kg/m³	Outdoor & indoor	n.a.	Untreated wood turns grey after a while	/
Hellwood tabletop & bench www.pefc.org Promoting sustainable forest management PEFC PEFC/07-31-47/83	 Durability CLASS 1 Carries the PEFC™ label for durable forestry Feels comfortable in all weather conditions Advisable to oil the wood 	1,18	n.a.	37 lb/ft³	Outdoor & indoor	n.a.	Untreated wood turns grey after a while	1
Hot dip galvanized steel frame	 Very rigid galvanised frame Ensures stability Extremely long lifespan 100% recyclable Cradle to Cradle Certified™ 	0,07 - 0,23	50 - 100	0,47 10³lb/ft³	Outdoor & indoor	n.a.	Very good, galvanisation will however become less shiny when used outdoors	NEN- EN13501-1 A1*
Hot dip galvanized steel legs	 Most durable method for protecting metal from rusting Protective layer Very long life span 100% recyclable Cradle to Cradle Certified™ 	0,31	50 - 100	0,47 10³lb/ft³	Outdoor & indoor	n.a.	Very good, galvanisation will however become less shiny when used outdoors	NEN- EN13501-1 A1 *

* NEN-EN13501-1 A1

Class A1 products will not contribute to fire in any stage, including fully developed fire. For this reason, they are assumed to be capable of satisfying all requirements of all lower classes as well.

Warnings A

General

- Do not use any sharp tools to open the packaging.
 We strongly advise against using power tools.
- Tripping hazard, mind your step.
- Do not put out cigarettes on the bench.
- Not grafitti proof.
- · Do not leave children unattended whilst playing on the bench.
- To avoid danger of suffocation, keep plastic bags away from babies and children.
- · Colours can differ over years and from batch to batch.

- Do not drag the table, but carry it with minimum 2 people.
- Anchoring the product has to be done by qualified people.
- · For anchoring: use suitable bolts or screws from a specialized store depending on the material your terrace is made of.
- The packaging material of the legs must stay intact, you need it to attach the legs to the tabletop.

- 9,45 inch: max. 5 people or 881,85 lb per bench -11,81 inch: max. 6 people or 1058,22 kg per bench.
- Rugularly clean the flat surface of the legs
- Always fix Hopper bench to the ground when you are not using the stabilizing supports.
- The table allows you to sit on the tabletop.

Wood

- When delivered, the wood is untreated.
- · Wood is a natural material and its look is different for every slat, plank and tree.
- Wood will gradually become rougher and start to turn grey as a consequence of exposure to the sun and rain. We recommend oiling the wood at regular intervals depending from location and general weather conditions
- · Clean regularly with mild detergent. Never use a high pressure cleaner as this will roughen the wood's smooth surface and irreparably damage the wood's fiber.
- Thorough cleaning with Extremis Wood Cleaner.
- We strongly recommend that you treat your wood with wood protector to protect it from stains - small cracks

and crevices can also appear as part of this process. We strongly advise everyone to treat the furniture with our

Galvanized steel

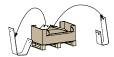
- Galvanization will become less shiny when used outdoors.
- Flame retarding NEN-EN13501-1 A1 Class A1 products will not contribute to fire in any stage, including fully developed fire. For this reason, they are assumed to be capable of satisfying all requirements of all lower classes as well.
- · Possible impurities in the immersion tank can cause black marks during galvanization, which are intrinsic to this industrial finishing technique.
- White marks on this zinc layer are also intrinsic to this procedure and will disappear when the furniture is put
- · This industrial finishing technique may result in a rougher surface. This is intrinsic to the process.

Important

Use our packaging material for better support to attach the legs to the tabletop

- 1. Leave the box on the pallet.
- 3. Take the legs out of the box.
- 2. Remove the lid of the box.
- 4. Put the lid back on the box.
- 5. Put the tabletop on top of the box.
- 6. Assemble the Hopper picnic.







Applications

- 1. Against balustrade or against a wall.
- 2. Freestanding (anchored to the floor)
- 3. Freestanding with stabilizing supports!





Maintenance

Find maintenance instructions at the downloads section of extremis.com for:

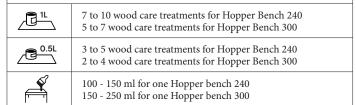
GALVANIZED PARTS

• How to repair a damaged zinc layer

- Clean regularly with mild detergent.
- Thorough cleaning with Extremis Wood Cleaner.
- Oil the wood with Extremis Wood Protector. We recommend oiling the wood at regular intervals depending from location and general weather
- In order to smoothen the surface again after a thorough cleaning, lightly sand your wood with 80 grit sanding paper or a sanding pad.

RECOMMENDED USE

For Extremis Wood Protector:

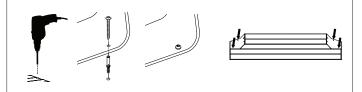


Website

www.extremis.com/hopperbench

Floor fastening

Mark the spots on the ground where you want to anchor the table and drill holes.



Good to know

- · 'Hopper' stands for 'Hop Picker' because the range is inspired by hop gardens, harvests and beer fests.
- PEFC[™] certified wood originates from sustainably managed forests.
- The Hopper legs are cut out of an aluminium or metal sheet nearly without any loss of material.
- · Freestanding only possible with stabilizing support or floor fastening!

F.a.q.

O: Do you need to oil the wood?

A: Just like other types of wood, Iroko will gradually become rougher and start to turn grey as a consequence of exposure to the sun and rain. Small cracks and crevices can also appear as part of this process. We strongly advise everyone to treat the furniture with our Wood Protector. This 100% natural oil controls the moisture level within the wood, which makes the planks stay stable for longer, and the layer of oil also helps to prevent spilled liquids from being absorbed, so that stains tend to stay superficial. It is best to repeat this treatment at regular intervals.

Q: Won't those wide boards curl up after a while?

A: Iroko hardwood & Hellwood are very stable types of wood and Class I. Nevertheless, the tabletop is completely supported by a galvanised frame to which each board is attached separately. The wood has no structural function.